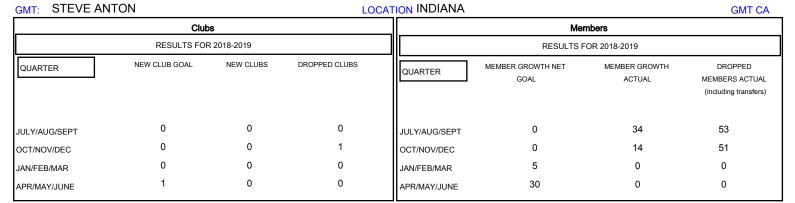
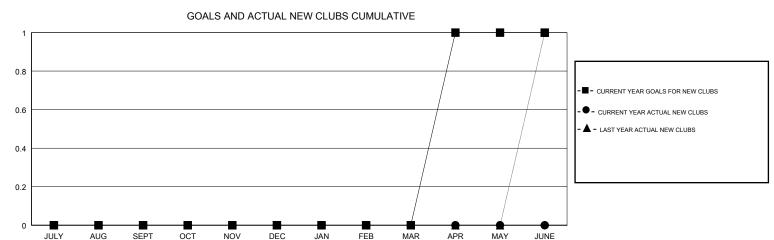


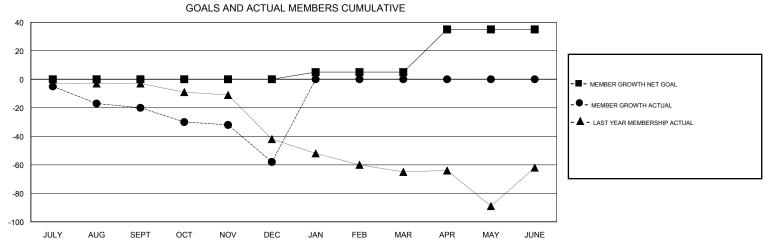
MONTHLY MEMBERSHIP PROGRESS REPORT

District 25 E

Results as of: 12/31/2018







| DROPPED CLUBS: 1 | | 18 CLUBS OF 63 ADDED 1 OR MORE NEW MEMBERS | GENDER DISTRIBUTION MALE 908 (64.08%) FEMALE 509 (35.92%) | |
|------------------|-----|---|---|-----|
| DROPPED MEMBERS | | | Women Percentage Fiscal Year Goal: 40% | |
| DECEASED | 11 | CLICK HERE FOR CUMULATIVE MEMBERSHIP DATA | TOTAL FAMILY UNIT MEMBERS | 517 |
| CLUB CANCELLED | 0 | | | 264 |
| OTHER | 89 | | FAMILY MEMBERS PAYING HALF DUES | |
| TOTAL | 100 | | | |